Montcalm County,



Llama/Alpaca Project Record Book

Name:		
4-H Club:	William III	
4-H Leader:	A STATE OF THE STA	
4-H Age (as of 1/1):	Years in 4-H Llama/Alpaca Project:	
	VIII 77	



MICHIGAN STATE | Extension



MSU is an affirmative-action, equal-opportunity employer. Michigan State University Extension programs and materials are open to all without regard to race, color, national origin, gender, gender identity, religion, age, height, weight, disability, political beliefs, sexual orientation, marital status, family status or veteran status.

Why Keep Records?

- Members learn more about their project animals costs, feed, health and management skills.
- Documents activities and progress in the project.
- Improves management and production practices.
- Helps plan future projects.



Keep this record as part of your Personal 4-H Records. This information is helpful in applying for 4-H awards and scholarships. Remember - records are no better than what YOU put into them!

I understand that this is a **completed** llama/alpaca Project Record Book as required.

4-H'ers Signature:	
4-H Leader's Signature: _	

Extra Credit for my Llama/Alpaca Project?

An outstanding 4-H project record is one that goes above and beyond what is expected. Be creative!

- A completed record book should have a beginning and final photograph. You are encouraged to be in the photo with your project animal(s), to include additional photographs and captions. You may use additional pages.
- Write a report on a related topic of at least one page: Proper Care and Nutrition; Selection; Animal Science; Safe Management Practices or Diagram of Farm Set-up; Veterinary Science; Food Products (such as sample "healthy" recipes); Judging, etc.

Montcalm MSU Extension

211 W. Main Street, P.O. Box 368 Stanton, Michigan 48888 http://msue.anr.msu.edu/county/info/montcalm (989) 831-7500

Fax: (989) 831-7515

Individual Llama / Alpaca Record

Name of	Animal:		
Breed: _			
Sex:	Female	Male	
		member must complete Supplemental pages	Project Summary e core pages and the designated based on individual age.
Number	of Ilama and/oi	alpacas in my herd:	
List by na	ame and age:		
What are	your goals for	this year's project?	

Llama / Alpaca Expense Record

Date	Equipment, Bedding and Supplies	Purchase, Lease or Boarding	Feed, Health or Veterinary	Show Entries, Travel, Clinics, Resources	Monthly Totals
TOTALS					
. 0 . / . L 0					

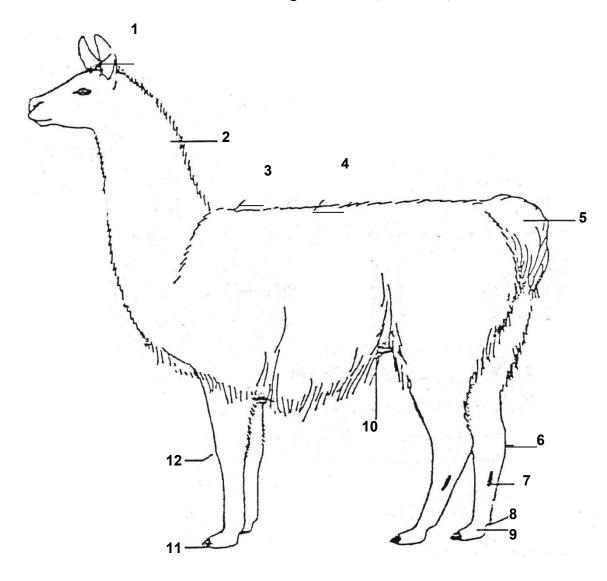
Llama / Alpaca Project Questions

Section I - Ages 8 to 11 (as of Jan. 1)

List thr	ee (3) uses for llamas or alpacas.
1	
	ype(s) of shelter will protect a llama or alpaca from sun, rainand wind?
	e main elements of a llama's or alpaca's diet.
3	
	be one type of preventive medicine an owner should use to help keep a llambealthy.
Why do	o llamas and alpacas need to be vaccinated?
Llamas	s and alpacas are herd animals. What should they always have with them?
List thr	ee (3) ways to gain a llama or alpaca's trust.
1	
2	
3.	

Identifying Parts of a Llama

Section I - Ages 8 to 11 (as of Jan. 1)



1	7
2	8
3	9
4	10
5	11
6.	12.

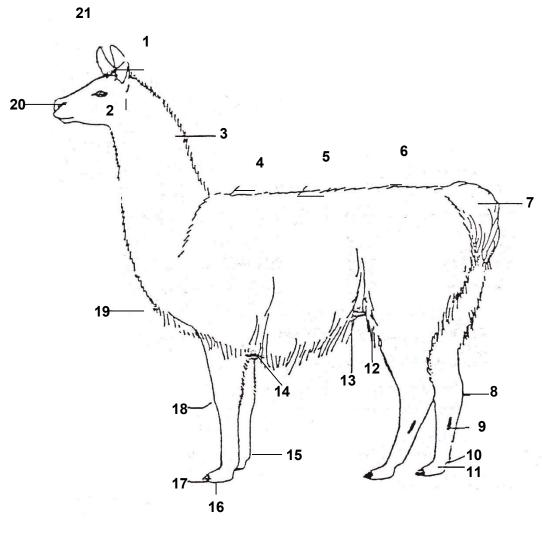
Llama / Alpaca Project Questions

Section II - Ages 12 to 15 (as of Jan. 1)

Wha	at is a baby llama or alpaca called?
	ne the four (4) members of the South America Camelid family in order from Illest to largest.
1	
•• –	
The	best companion for a llama or alpaca is:
List	three (3) things to consider when choosing a llama for a 4-H project.
1	
<u> </u>	
Wha	at are two (2) things llamas and alpacas should be vaccinated for?
1	
- · _	
Wha	at is the normal temperature for an adult llama or alpaca?
Wha	at are three (3) signs of heat stress in a llama or alpaca?
1	

Identifying Parts of a Llama

Section II - Ages 12 to 15 (as of Jan. 1)



1	12
2	
3	
4	
5	
6	
7	18
8	
9	20
10	21
11	

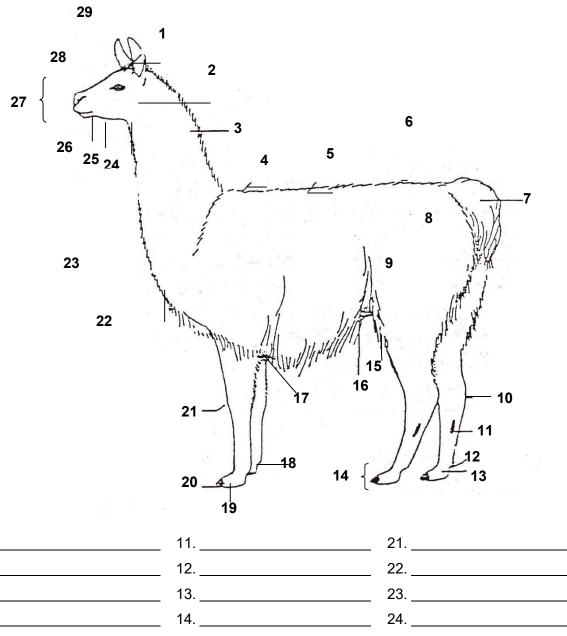
Llama / Alpaca Project Questions

Section III - Ages 16 to 19 (as of Jan. 1)

4	e (3) countries in South America where llamas and alpacas come fr
1	
2	
	the size difference between llamas and alpacas
	·
1 :-4 4	(2) conformation regists to absorbe in a compatible or an almost
	e (3) conformation points to observe in a correct llama or alpaca.
3	
I ist three	e (3) organizations from which to gain information concerningllama
	(a) ergamizatione from million to gain mornation control milginama
J	
What is t	he recommended minimum height of a fence used to contain:
vviiat io ti	
	na? 2. An Alpaca?
1. A Llar	
1. A Llar What are	three (3) things that llamas and alpacas need to be vaccinated for
 A Llar What are 	three (3) things that llamas and alpacas need to be vaccinated for
 A Llar What are 	three (3) things that llamas and alpacas need to be vaccinated for

Identifying Parts of a Llama

Section III - Ages 16 to 19 (as of Jan. 1)



1	11	21
2	12	22
3	13	23
4	14	24
5	15	25
6	16	26
7	17	27
8	18	28
9	19	29
10	20	

Llama / Alpaca Project Story

List below the interesting things you did with your llama or alpaca, learned about your llama or alpaca or write a story or poem about your llama or alpaca.				

Llama / Alpaca Project Photos

Be Creative. The more photographs, the better! You are encouraged to be in the photo with your Llama/Alpaca project animal(s). You should also include captions on your pictures that at least include the date of the photograph. You may use additional pages.

My 4-H Llama/Alpaca Project Record Book Score Sheet

4-H Member	·		
		 _	 •
4-H Club:			

Page		Possible Points	Your Points
1	COVER SHEET	5	
	All information is neat and complete.		
2	WHY KEEP RECORDS	5	
	Leader signed book.		
3	LLAMA / ALPACA INDIVIDUAL RECORD AND PROJECT SUMMARY	20	
	All information is neat and complete. All questions are answered.		
4	LLAMA / ALPACA EXPENSE RECORD	10	
	Completed and questions answered.		
5, 7 or 9	PROJECT QUESTIONS	10	
	Answer questions for applicable 4-H age.		
6, 8 or 10	PARTS OF THE LLAMA / ALPACA	15	
	Complete diagram for applicable 4-H age.		
11	LLAMA / ALPACA STORY	20	
	Information neat and complete.		
12	LLAMA / ALPACA PROJECT PHOTOS	15	
	Includes photographs of project animal(s). Captions included with pictures.		
	TOTAL Points A: 100 - 80; B: 79 - 60; C: 59 - 30	100	